Percolation and Deconfinement

Brijesh K Srivastava

Department of Physics, Purdue University, West Lafayette, Indiana, USA

Abstract

Possible phase transition of strongly interacting matter from hadron to a Quark-Gluon Plasma (QGP) state have in the past received considerable interest. It has been suggested that this problem might be treated by percolation theory. The Color String Percolation Model (CSPM) is used to determine the equation of state (EOS) of the QGP produced in central Au-Au collisions at RHIC energies. The bulk thermodynamic quantities- energy density, entropy density and the sound velocity- are obtained in the framework of CSPM. It is shown that the results are in excellent agreement with the recent lattice QCD calculations(LQCD).

 $Key\ words:$ Relativistic Heavy-Ion Collisions, Percolation, QGP, EOS PACS: 12.38.Mh; 25.75.Nq

1. Introduction

One of the main goal of the study of relativistic heavy ion collisions is to study the deconfined matter, known as Quark-Gluon Plasma(QGP), which is expected to form at large densities. It has been suggested that the transition from hadronic to QGP state can be treated by percolation theory [1]. The formulation of percolation problem is concerned with elementary geometrical objects placed on a random d-dimensional lattice. The objects have a well defined connectivity radius λ , and two objects can communicate if the distance between them is less than λ . Several objects can form a cluster of communication. At certain density of the objects a infinite cluster appears which spans the entire system. This is defined by the dimensionless percolation parameter ξ [2]. Percolation theory has been applied to several areas ranging from clustering in spin system to the formation of galaxies. Figure 1 shows the transition from disconnected to connected system at high densities.

In nuclear collisions there is indeed, as a function of parton density, a sudden onset of large scale color connection. There is a critical density at which the elemental objects form one large cluster, loosing their independent existence. Percolation would correspond

Preprint submitted to Elsevier

7 April 2011

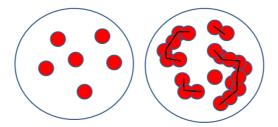


Fig. 1. Left panel: Disconnected discs. Right panel: Overlapping discs forming a cluster of communication.

to the onset of color deconfinement and it may be a prerequisite for any subsequent QGP formation.

The determination of the EOS of hot, strongly interacting matter is one of the main challenges of strong interaction physics. Recent LQCD calculations for the bulk thermodynamic observables, e.g. pressure, energy density, entropy density and for the sound velocity have been reported [3]. A percolation model coupled with thermodynamic relations has been utilized to calculate these quantities from the STAR data at RHIC energies in central Au+Au collisions.

2. Color String Percolation Model

Multiparticle production at high energies is currently described in terms of color strings stretched between the projectile and target. Hadronizing these strings produce the observed hadrons. The strings act as color sources of particles through the creation of $q\bar{q}$ pairs from the sea. The number of strings grows with the energy and with the number of nucleons of participating nuclei. Color strings may be viewed as small discs in the transverse space filled with the color field created by colliding partons. Particles are produced by the Schwinger mechanisms [4]. With growing energy and size of the colliding nuclei the number of strings grow and start to overlap to form clusters [5,6]. At a critical density a macroscopic cluster appears that marks the percolation phase transition. 2D percolation is a non-thermal second order phase transition, but in CSPM the Schwinger barrier penetration mechanism for particle production and the fluctuations in the associated string tension due to the strong string interactions make it possible to define a temperature. Consequently the particle spectrum is "born" with a thermal distribution [7,8]. The percolation threshold at which the spanning cluster appear, a "connected" system of color sources, identifies the percolation phase transition.

With an increasing number of strings there is a progression from isolated individual strings to clusters and then to a large cluster which suddenly spans the area. In two dimensional percolation theory the relevant quantity is the dimensionless percolation density parameter given by [5,6]

$$\xi = \frac{NS_1}{S_N} \tag{1}$$

where N is the number of strings formed in the collisions and S_1 is the transverse area of the single string and S_N is the transverse nuclear overlap area. The critical cluster which spans S_N , appears for $\xi_c \geq 1.2$ [9]. As ξ increases the fraction of S_N covered by this spanning cluster increases.

The percolation theory governs the geometrical pattern of string clustering. It requires some dynamics to describe the interaction of several overlapping strings. It is assumed that a cluster behaves as a single string with a higher color field corresponding to the vectorial sum of the color charge of each individual string. Knowing the color charge, one can calculate the multiplicity μ_n and the mean transverse momentum squared $\langle p_t^2 \rangle_n$ of the particles produced by a cluster of strings. One finds [5,6]

$$\mu_n = \sqrt{\frac{nS_n}{S_1}}\mu_1 \tag{2}$$

$$\langle p_t^2 \rangle_n = \sqrt{\frac{nS_1}{S_n}} \langle p_t^2 \rangle_1 \tag{3}$$

where μ_1 and $\langle p_t^2 \rangle_1$ are the mean multiplicity and average transverse momentum squared of particles produced by a single string with a transverse area S_1 . In the saturation limit, all the strings overlap into a single cluster that approximately occupies the whole interaction area, one gets the following universal scaling law

$$\langle p_t^2 \rangle_n = \frac{S_1}{S_n} \frac{\langle p_t^2 \rangle_1}{\mu_1} \mu_n \tag{4}$$

This scaling law shows a reasonable agreement with all the experimental data for all projectiles, targets and energies [10]. In the limit of high density one obtains

$$\langle \frac{nS_1}{S_n} \rangle = 1/F^2(\xi) \tag{5}$$

with

$$F(\xi) = \sqrt{\frac{1 - e^{-\xi}}{\xi}} \tag{6}$$

being the color suppression factor. It follows that

$$\mu = NF(\xi)\mu_1, \langle p_t^2 \rangle = \frac{1}{F(\xi)} \langle p_t^2 \rangle_1 \tag{7}$$

A similar scaling is found in the Color Glass Condensate approach (CGC)[11]. The saturation scale Q_s in CGC corresponds to $\langle p_t^2 \rangle_1 / F(\xi)$ in CSPM. The net effect due to $F(\xi)$ is the reduction in hadron multiplicity and increase in the average transverse momentum of particles. The CSPM model calculation for hadron multiplicities and momentum spectra was found to be in excellent agreement with experiment [12,13]. Within the framework of clustering of color sources, the elliptic flow, v_2 , and the dependence of the nuclear modification factor on the azimuthal angle show reasonable agreement with the RHIC data

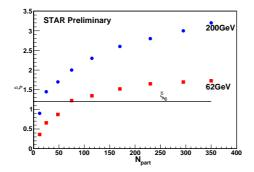


Fig. 2. Percolation density parameter ξ vs N_{part}

[14]. The critical density of percolation is related to the effective critical temperature and thus percolation may be the way to achieve deconfinement in the heavy ion collisions [7]. An additional important check of this interacting string approach was provided by the measurement of Long Range forward backward multiplicity Correlations (LRC) by the STAR experiment at RHIC [15].

3. Experimental Determination of the Percolation density Parameter ξ

To obtain the value of ξ from data, a parameterization of p-p events at 200 GeV is used to compute the p_t distribution [16]

$$dN_c/dp_t^2 = a/(p_0 + p_t)^{\alpha}$$
(8)

where a, p_0 , and α are parameters used to fit the data. This parameterization also can be used for nucleus-nucleus collisions to take into account the interactions of the strings[16]

$$p_0 \to p_0 \left(\frac{\langle nS_1/S_n \rangle_{Au-Au}}{\langle nS_1/S_n \rangle_{pp}}\right)^{1/4} \tag{9}$$

where S_n corresponds to the area occupied by the n overlapping strings. The thermodynamic limit, i.e. letting n and $S_n \to \infty$ while keeping ξ fixed, is used to evaluate $F(\xi)$ given by Eq.(5). For nucleus-nucleus collisions Eq.(8) becomes

$$dN_c/dp_t^2 = \frac{a}{\left(p_0\sqrt{F(\xi_{pp})/F(\xi)} + p_t\right)^{\alpha}}$$
(10)

In pp collisions $\langle nS_1/S_n \rangle_{pp} \sim 1$ due to the low string overlap probability.

The STAR analysis of charged hadrons had presented the preliminary results for the percolation density parameter, ξ at RHIC for several collisions systems as a function of centrality[16]. Figure 2 shows ξ as function of the number of participant nucleons (N_{part}) in Au+Au collisions at $\sqrt{s_{NN}} = 200$ and 62.4 GeV. These experimental ξ values are used to get the bulk thermodynamic observables.

4. Determination of the Temperature

The strong longitudinal chromo-electric fields produce Schwinger-Bialas [4,7,8] like radiation with a thermal spectrum, in analogy with the Hawking-Unruh radiation [17–22]. Both the Schwinger-Bialas and Hawking-Unruh derivations lead to the same value of the maximum entropy temperature. Above the critical value of ξ , the QGP in CSPM consists of massless constituents (gluons). The percolation density parameter ξ determines the cluster size distribution, the temperature $T(\xi)$ and the transverse momentum in the collision [7]. The connection between ξ and the temperature $T(\xi)$ involves the Schwinger mechanism (SM) for particle production. In CSPM the Schwinger distribution for massless particles is expressed in terms of p_t^2

$$dn/dp_t^2 \sim e^{-\pi p_t^2/x^2} \tag{11}$$

with the average value of string tension $\langle x^2 \rangle$. Gaussian fluctuations in the string tension around its mean value transforms SM into the thermal distribution [8]

$$dn/dp_t^2 \sim e^{\left(-p_t \sqrt{\frac{2\pi}{\langle x^2 \rangle}}\right)} \tag{12}$$

with $\langle x^2 \rangle = \pi \langle p_t^2 \rangle_1 / F(\xi)$. The temperature is given by

$$T(\xi) = \sqrt{\frac{\langle p_t^2 \rangle_1}{2F(\xi)}} \tag{13}$$

The string percolation density parameter ξ which characterizes the percolation clusters also determines the temperature of the system. In this way at $\xi_c=1.2$ the percolation phase transition at $T(\xi_c)$ models the thermal deconfinement transition. In the determination of temperature using Eq.(13) the value of $F(\xi)$ is obtained using the experimental data [16]. We will adopt the point of view that the experimentally determined chemical freeze-out temperature is a good measure of the phase transition temperature, T_c [23]. The single string $\langle p_t^2 \rangle_1$ is calculated at $\xi_c = 1.2$ with the universal chemical freeze-out temperature of $167.7 \pm 2.6 \text{ MeV}$ [24]. This gives $\sqrt{\langle p_t^2 \rangle_1} = 207.2 \pm 3.3 \text{ MeV}$ which is close to $\simeq 200 \text{ MeV}$ used previously in the calculation of the percolation transition temperature [7]. It is also found that the temperature obtained using Eq.(13) gives the value of average transverse momentum, which is close to the value obtained experimentally. Above ξ_c =1.2 the size and density of the spanning cluster increases. We use the measured value of $\xi = 2.88$ to determine the temperature, before the expansion, $T_i = 193.6 \pm 3.0 \text{ MeV}$ of the quark gluon plasma in reasonable agreement with $T_i = 221 \pm 19^{stat} \pm 19^{sys}$ from the enhanced direct photon experiment measured by the PHENIX Collaboration[25].

5. Bulk Thermodynamic Quantities

Among the most important and fundamental problems in finite-temperature QCD are the calculation of the bulk properties of hot QCD matter and characterization of the nature of the QCD phase transition. The QGP according to CSPM is born in local thermal equilibrium because the temperature is determined at the string level. We use CSPM along with thermodynamical equations to calculate energy density, pressure,

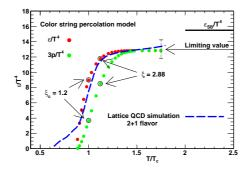


Fig. 3. The energy density

entropy density and sound velocity. As mentioned earlier the strings interact strongly to form clusters and produce the pressure at the early stages of the collisions, which is evident from the presence of elliptical flow in CSPM [14]. After the initial temperature $T > T_c$ the CSPM perfect fluid may expand according to Bjorken boost invariant 1D hydrodynamics [26]

$$\frac{1}{T}\frac{dT}{d\tau} = -C_s^2/\tau \tag{14}$$

$$\frac{dT}{d\tau} = \frac{dT}{d\varepsilon} \frac{d\varepsilon}{d\tau} \tag{15}$$

$$\frac{d\varepsilon}{d\tau} = -Ts/\tau \tag{16}$$

$$s = (1 + C_s^2)\frac{\varepsilon}{T} \tag{17}$$

$$\frac{dT}{d\varepsilon}s = C_s^2 \tag{18}$$

where ε is the energy density, s the entropy density, τ the proper time, and C_s the sound velocity. Above the critical temperature only massless particles are present in CSPM. The initial energy density ε_i above T_c is given by [26]

$$\varepsilon_i = \frac{3}{2} \frac{\frac{dN_c}{dy} \langle m_t \rangle}{S_n \tau_{pro}} \tag{19}$$

To evaluate ε_i we use the charged pion multiplicity dN_c/dy at midrapidity and S_n values from STAR for 0-10% central Au-Au collisions with $\sqrt{s_{NN}} = 200$ GeV [27]. The factor 3/2 in Eq.(19) accounts for the neutral pions. The average transverse mass $\langle m_t \rangle$ is given by $\langle m_t \rangle = \sqrt{\langle p_t \rangle^2 + m_0^2}$, where $\langle p_t \rangle$ is the average transverse momentum of pions and m_0 being the mass of pion.

The dynamics of massless particle production has been studied in two-dimensional quantum electrodynamics(QE2). QE2 can be scaled from electrodynamics to quantum chromodynamics using the ratio of the coupling constants [28]. The production time τ_{pro} for a boson (gluon) is [29]

$$\tau_{pro} = \frac{2.405\hbar}{\langle m_t \rangle} \tag{20}$$

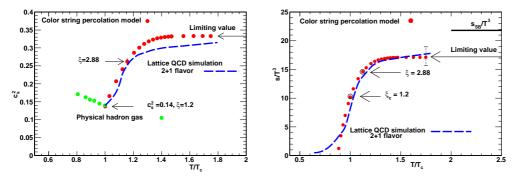


Fig. 4. The speed of sound

Fig. 5. The entropy density

In CSPM the total transverse energy is proportional to ξ . From the measured value of ξ and ε it is found that ε is proportional to ξ for the range $1.2 < \xi < 2.88$, $\varepsilon_i = 0.788 \xi$ GeV/ fm^3 [16,27]. This relationship has been extrapolated to below $\xi = 1.2$ and above $\xi = 2.88$ for the energy and entropy density calculations. Figure 3 shows ε/T^4 as obtained from CSPM along with the LQCD calculations [3] and the CSPM pressure $3p/T^4$.

For an ideal gas of massless constituents, the energy density and pressure are related by $\varepsilon = 3P$. In LQCD the basic quantity is the interaction measure $\Delta = \varepsilon - 3p/T^4$, which is also known as the trace anomaly. In CSPM Δ reaches zero for T > $2T_c$ while in case of LQCD it is strongly interacting even for T > $4T_c$ [3].

The sound velocity requires the evaluation of s and $dT/d\varepsilon$, which can be expressed in terms of ξ and $F(\xi)$. With $q^{1/2} = F(\xi)$ one obtains:

$$\frac{dT}{d\varepsilon} = \frac{dT}{dq} \frac{dq}{d\xi} \frac{d\xi}{d\varepsilon}$$
(21)

Then C_s^2 becomes:

$$C_s^2 = (-1/4)(1+C_s^2) \left(\frac{\xi e^{-\xi}}{1-e^{-\xi}} - 1\right)$$
(22)

for $\xi \geq \xi_c$, an analytic function of ξ for the equation of state of the QGP for $T \geq T_c$.

Figure 4 shows the comparison of C_s^2 from CSPM and LQCD. The LQCD values were obtained using the EOS of 2+1 flavor QCD at finite temperature with physical strange quark mass and almost physical light quark masses [3]. At $T/T_c=1$ the CSPM and LQCD agree with the C_s^2 value of the physical hadron gas with resonance mass truncation M \leq 2.5 GeV [30].

The entropy density s/T^3 is obtained from energy density and speed of sound as shown in Fig.5 along with the LQCD results. CSPM is in excellent agreement with the LQCD calculations in the phase transition region for $T/T_c \leq 1.5$.

6. Summary

The percolation analysis of the color sources applied to STAR data at RHIC provides a compelling argument that the QGP is formed in central Au-Au collisions at $\sqrt{s_{NN}} = 200$

GeV. It also suggests that the QGP is produced in all soft high energy high multiplicity collisions when the string density exceeds the percolation transition. The results are also in agreement with lattice QCD in the phase transition region, when the results are plotted with respect to T/T_c^{CSPM} and T/T_c^{LQCD} . The value of $C_s^2=0.14$ is in agreement with the physical resonance gas value at the critical temperature. Thus clustering and percolation can provide a conceptual basis for the QCD phase diagram which is more general than symmetry breaking [31].

7. Acknowledgement

This research was supported by the Office of Nuclear Physics within the U.S. Department of Energy Office of Science under Grant No. DE-FG02-88ER40412.

References

- [1] T. Celik, F. Karsch, H. Satz, Phys. Lett. B97, 128 (1980).
- [2] M. B. Isichenko, Rev. Mod. Phys. 64, 961 (1992).
- [3] A. Bazavov et al., Phys. Rev. D80, 014504 (2009).
- [4] J. Schwinger, Phys. Rev. 82, 664 (1951).
- [5] M. A. Braun, C. Pajares, Eu. Phys. J. C16, 349 (2000).
- [6] M. A. Braun, F. del Moral, C. Pajares, Phys. Rev. C 65, 024907 (2002).
- [7] J. Dias de Deus, C. Pajares, Phys. Lett. B642, 455 (2006).
- [8] A. Bialas, Phys. Lett. B466, 301 (1999).
- [9] H. Satz, Rep. Prog. Phys. 63, 1511 (2000).
- [10] J. Dias de Deus, E. G. Ferreiro, C. Pajares, R. Ugoccioni, Phys. Lett. B581, 156 (2004).
- [11] J. Schaffner-Bielich, D. Kharzeev, L. McLerran, R. Venugopalan, Nucl. Phys. A705, 494 (2002).
- [12] J. Dias de Deus, E. G. Ferreiro, C. Pajares, R. Ugoccioni, Eur. Phys. J. C40, 229 (2005).
- [13] P. Brogueira, J. Dias de Deus, J. G. Milhano, Nucl. Phys. A. 832, 76 (2010).
- [14] I. Bautista, L. Cunqueiro, J. Dias de Deus, C. Pajares, J. Phys. G37, 015103 (2010).
- [15] B. I. Abelev et al., (STAR Collaboration), Phys. Rev. Lett. 103, 172301 (2009).
- [16] B. K. Srivastava, R. P. Scharenberg, T. Tarnowsky, (STAR Collaboration), Nukleonika 51, s109 (2006).
- [17] S. W. Hawking, Commun. Math. Phys. 43, 199 (1975).
- [18] W. G. Unruh, Phys. Rev. D14, 870 (1976).
- [19] M. K. Parikh, F. Wilczek, Phys. Rev. Lett. 85, 5042 (2000).
- [20] D. Kharzeev, K. Tuchin, Nucl. Phys. A753, 316 (2005).
- [21] D. Kharzeev, E. Levin, K. Tuchin, Phys. Rev. C75, 044903 (2007).
- [22] P. Castorina, D. Kharzeev, H. Satz, Eur. Phys. J. C52, 187 (2007).
- [23] P. Braun-Munzinger, J. Stachel, Christof Wetterich, Phys. Lett. B596, 61 (2004).
- [24] F. Becattini, P. Castorina, A. Milov, H. Satz, Eur. Phys. J. C66, 377 (2010).
- [25] A. Adare et al., (PHENIX Collaboration), Phys. Rev. Lett. 104, 132301 (2010).
- [26] J. D. Bjorken, Phys. Rev. D27, 140 (1983).
- [27] B. I. Abelev et al., (STAR Collaboration), Phys. Rev. C79, 34909 (2009).
- [28] C. Y. Wong, Introduction to high energy heavy ion collisions (World Scientific, 1994).
- [29] J. Schwinger, Phys. Rev. 128, 2425 (1962).
- [30] P. Castorina, J. Cleymans, D. E. Miller, H. Satz, arXiv:hep-ph/0906.2289v1.
- [31] H. Satz, Quantum field theory in extreme environments, Paris, April 2009.
 - 8